BJA Senior Grading Programme Novice –6th Kyu (Red Belt)



Fundamental Skills





- 2. Yoko Ukemi
- 3. Mae Mawari Ukemi

Tachi-waza





4. Osoto-otoshi

Performance Skills



7. Kesa-gatame





8. Mune-gatame





9. Kuzure-kesa-gatame



- 10. "Leg trap" escape 11. "Bridge-roll" escape 12. "Sit-push" escape
- 13. Osoto-otoshi into Kesa-gatame
 14. De-ashi-barai into Mune-gatame
 15. Uki-goshi into Kuzure-kesa-gatame

Personal Choice Demonstrate two tachi-waza and two osae-waza

Terminology Dojo, Judogi, Zori, Hajime, Matte, Osaekomi, Toketa, Rei, Randori

BJA Senior Grading Programme 6th Kyu –5th Kyu (Yellow Belt)



Fundamental Skills and Tachi-waza










1.Mae Ukemi

2. Tai-otoshi

- 3. Ippon-seoi-nage
 - 4. Ouchi-gari

Performance Skills

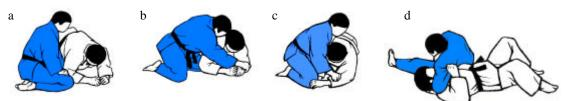


Combinations

- 11. Tai-otoshi into Yoko-shiho-gatame
- Ippon-seoi-nage into Kami-shiho-gatame 12.
- 13. Ouchi-gari into Tate-shiho-gatame

Ne-waza

14. Turnover into Kesa-gatame



15. Turnover into Yoko-shiho-gatame



16. Turnover into Mune-gatame



- Randori light free practice with co-operation
- **Grips** standard grip and few alternatives

Terminology

- 1. Knowledge of Japanese terminology used for this grade
- 2. Give two examples of actions against contest rules

Personal Choice

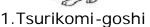
Demonstrate two tachi-waza and two osae-waza from BJA Senior Grading Syllabus

BJA Senior Grading Programme 5th Kyu - 4th Kyu (Orange Belt)



Tachi-waza







2. O-goshi



3. Seoi-otoshi





5. O-soto-gari



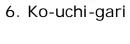
7. Ko-soto-gari

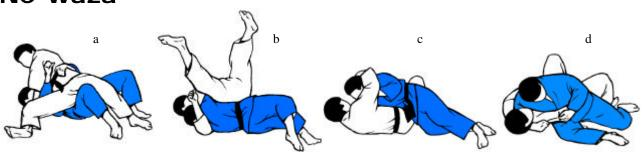
4. Morote-seoi-nage



8. Ko-soto-gake

Ne-waza





1. Kesa-gatame "bridge escape"




2. Escape into Kesa-gatame through Uke's legs

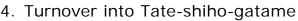


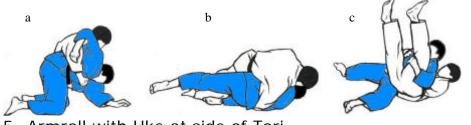




3. Escape into Yoko-shiho-gatame







5. Armroll with Uke at side of Tori



6. Armroll from the front of Uke

Performance Skills

Combinations of throws

- 1. O-uchi-gari into Ko-uchi-gari
- 2. Ko-uchi-gari into O-soto-gari/gake
- 3. Ko-uchi-gari into Morote-seoi-nage
- 4. Ippon-seoi-nage into Ko-uchi-gari

Counters

- 5. O-uchi-gari countered by Tsurikomi-goshi
- 6. Tai-otoshi countered by Ko-soto-gari/gake

Randori – light free practice with co-operation

Personal Choice – demonstrate one ne-waza and two tachi-waza as combination, counter and transition onto newaza

Terminology

Knowledge of terms: Shido, Hiki-waki, Uke, Tori, Hantei, Hansoku-make, Waza-ari-awasete-ippon

Demonstrate referee's signals: Matte Osaekomi Toketa Adjusting judogi **Demonstrate** procedure for coming onto and leaving a mat

Give two examples of grips against contest rules for negative or safety reasons **Give two examples** of actions (not grips) against rules

BJA Senior Grading Programme 4th - 3th Kyu (Green Belt)



Tachi-waza







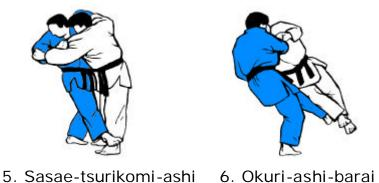


1.Harai-goshi

2. Uchi-mata

3. Hane-goshi

4. Hiza-guruma

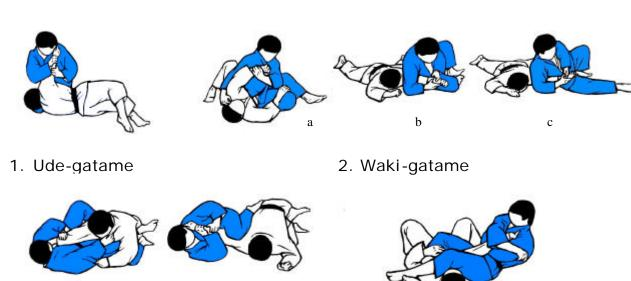






7. Morote-eri-seoi-nage

Ne-waza: Introduction to Kansetsu-waza (armlocks)



3. Hiza-gatame


а



b

Performance Skills: Kansetsu-waza entries





Randori – light free practice with co-operation 4 minutes

Personal choice of combinations of techniques

Demonstrate four techniques from BJA Senior Grading Syllabus individually and then as series of two combinations. Demonstration must include - two combinations, two counters and two transitions in ne-waza, or a combination of both.

Terminology

To know the common English translations and meaning of all Japanese terminology used in this section.

BJA Senior Grading Programme 3rd - 2nd Kyu (Blue Belt)



Tachi-waza



1. Koshi-guruma



4. Tomoe-nage



2. Tani-otoshi





b

3. Yoko-guruma



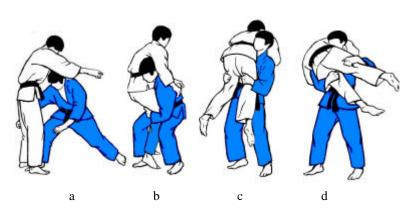
5. Kata-uchi-ashi-dori



6. Soto-kibisu-gaeshi



7. Kata-guruma



8. Morote-gari




9. Soto-ashi-dori-ouchi-gari

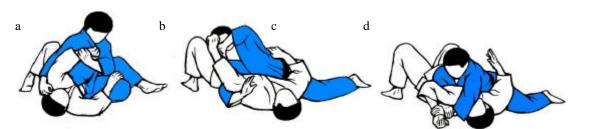


Ne-waza Kansetsu-waza:

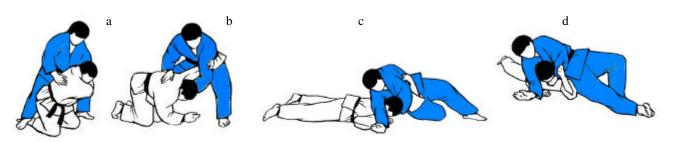
Shime-waza (strangles)





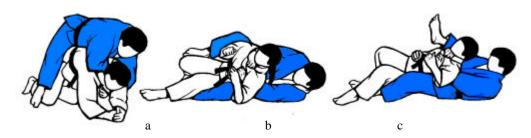


2. Ude-garami from Kuzure-kesa-gatame




3. Koshi-jime as Uke makes Seoi-otoshi (or any dropping attack)






4. Okuri-eri-jime as Uke makes Seoi-otoshi (or any dropping attack)



5. Kata-te-jime (Uke on all fours)



6. Nami-juji-jime and Gyaku-juji-jime (Uke on top between Tori's legs - options)

Kumi-kata (gripping skills)

Knowledge of performance gripping skills



against right handed opponents



against left handed opponents

Randori – light free practice with co-operation 4 minutes

Personal choice 1

Demonstrate four techniques from BJA Senior Grading Syllabus individually and then as series of combinations;

or

Personal choice 2

Demonstrate two sets of any of the following Katas: Nage-no-kata, Katame-no-kata, Go-no-sen-kata.

Terminology

To know the common English translations and meaning of all Japanese terminology used in this section.



BJA Senior Grading Programme 2nd - 1st Kyu (Brown Belt)



Tachi-waza



1. Sode-tsurikomi-goshi



2. Uki-otoshi



3. Ushiro-goshi



4. Ura-nage



5. Ryo-hiza-seoi-otoshi



6. Sumi-gaeshi



7. Yoko-gake



10. Ko-uchi-gake-makikomi



8. Te-guruma



11. Kata-hiza-te-ouchi





9. Soto-makikomi



12. Yoko-tomoe-nage

gake-ashi-dori

Ne-waza



Shime-waza (strangles) – basic forms



1. Hadaka-jime



2. Kata-ha-jime



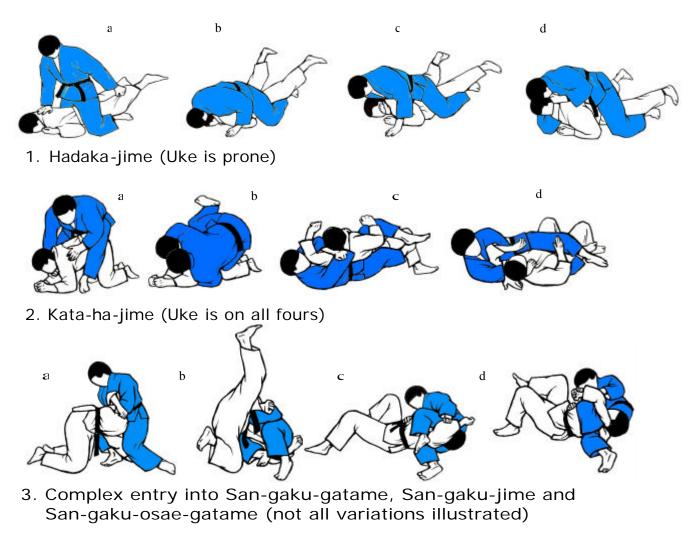
3. San-gaku-jime



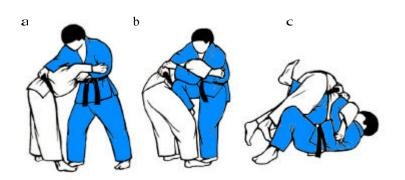


4. Kata-te-ashi-koshi-jime

Performance Skills







4. Demonstrate a selection of performance forms of throws including two performance variations of Sumi-gaeshi (for example, Hikikomi-gaeshi)

Randori – light free practice with co-operation 4 minutes

Personal choice 1

Demonstrate four techniques from BJA Senior Grading Syllabus individually and then as series of combinations and counters;

or

Personal choice 2

Demonstrate any three sets of Nage-No-Kata, **or** the complete Katame-No-Kata, **or** the complete Go-No-Sen-Kata

Contest Rules

Give three examples of any of the penalties in Article 27

Terminology

To know the common English translations and meaning of all Japanese terminology used in this section.